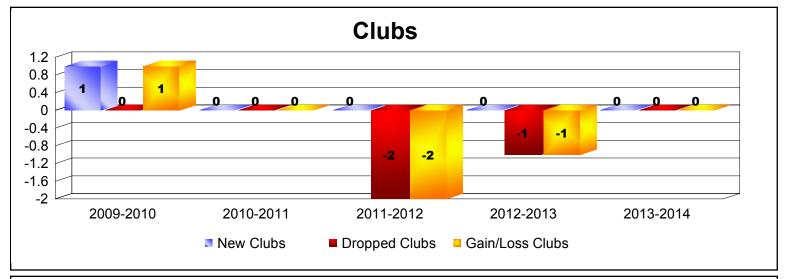
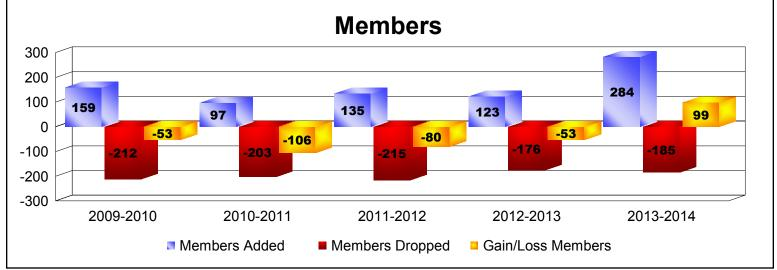
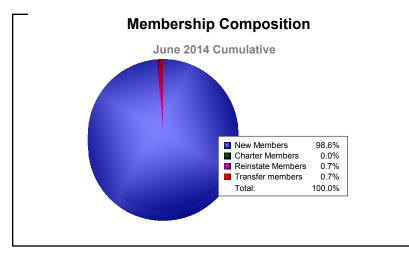
District 335 D

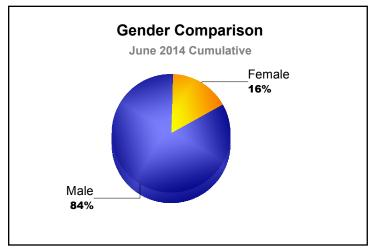
As of June 2014 Cumulative

Year	New Clubs	Dropped Clubs	Gain/ Loss Clubs	New Members	Charter Members	Reinstate Members	Transfer Members	Total Member Added	Total Members Dropped	Gain/ Loss Members
2009-2010	1	0	1	135	21	2	1	159	-212	-53
2010-2011	0	0	0	95	0	0	2	97	-203	-106
2011-2012	0	-2	-2	108	0	4	23	135	-215	-80
2012-2013	0	-1	-1	123	0	0	0	123	-176	-53
2013-2014	0	0	0	280	0	2	2	284	-185	99
Average	0	-1	0	148	4	2	6	160	-198	-39









MBR0065 Page 1 of 1 9/2/2014 12:30:43PM